Embracing Challenge





ECM-2 G/SR25.2

Special Features

- Small dimension and light weight
- Explosion proof version according to ATEX, CSA, FM and NEPSI for zone 2
- Both versions with approval according to CSAUS
- Gas flow 1x 250 or 2x 150 NI/h
- Jet Stream heat exchangers in 3 standard materials
- Ambient temperature up to 50°C
- Outlet dew point adjustable from +2 °C to +7 °C
- Dew point stability ± 0,1 °C
- Digital temperature indication
- Configurable status alarm contact
- Compact wall mounting housing
- Optimum reliability

Gas Cooler Series EC®

Compact Version ECM-1 and ECM-EX2-1 for 1x 250 NI/h Compact Version ECM-2 and ECM-EX2-2 for 2x 150 NI/h

Application

The M&C gas cooler ECM is used in gas analysis to lower the dew point of humid gas to avoid condensation in the analyser(s). An extremely stable and low gas dew point avoids water vapour cross-sensitivity and volumetric errors.

Description

Compact, maintenance-free and self-controlling. Intelligent detailed solutions provide optimum cooling of the sample gas and direct separation of condensate to avoid contamination effects.

The new controlled compressor cooling system and the special design of the jet stream heat exchanger guarantee an optimum dew point reduction to a low, stable value. An additional pre-drainage device is not necessary in normal applications.

The condensate should be removed with integrated small peristaltic pumps SR25.2 or optionally by external condensate traps AD... respectively collection vessels TG./TK..

The simple construction enables heat exchangers of different materials to be used depending on the application. Heat exchangers to be ordered optionally.

The digital indicator in the front panel displays the cooling temperature. The function of the cooler can be externally controlled via the alarm contact, configurated at <+2 °C and >+8 °C as a standard.

The gas cooler ECM-1 (1-channel) can be equipped with one Jet-Stream heat exchanger with a flow capacity of max. 250 NI/hr.

The gas cooler ECM-2 (2-channel) can be equipped with two Jet-Stream heat exchangers with a flow capacity of max. 150 NI/hr each.

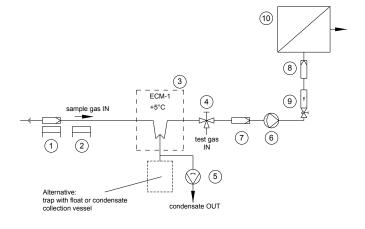
The explosion-proof versions ECM-EX2-1 and ECM-EX2-2 can be used in Ex-zone 2 and, they too, may additionally be equipped with up to 2 standard peristaltic pumps SR25.2.

The compact and light weight construction allows a simple and space-saving installation. The ECM gas coolers are self controlling and maintenance free in operation.

Application example for ECM-1

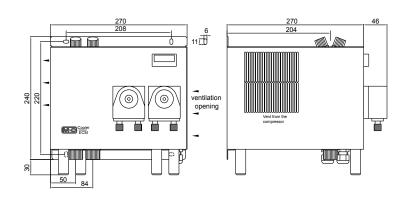
- Heated filter sample probe SP210-H or SP2000-H Heated sample line 4M4/6 Cooler ECM-1G
- 3-way ball valve 3L/PV-1
- Peristaltic pump SR25.2

- 23456789 Perstatic pump SR25.2 Diaphragm pump MP47 or MP06/12 or N5KP Fine filter FP-2T-D with liquid alarm LA1 Aerosol filter CLF-5 /W optional according to application Flow meter FM10 or FM40, 25-250 Nl/hr
- 10 Analysers f. e. PMA100



Dimensions

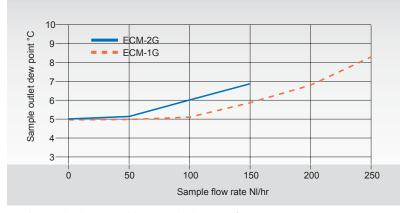
Compact gas cooler ECM-1 / ECM-2 / ECM-EX2-1 / ECM-EX2-2



Dimensions in mm

Drawing shows ECM-2G with two heat exchanger out of glass. Heat exchanger(s) and peristaltic pump(s) to be ordered optionally!

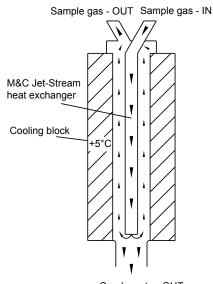
Sample gas outlet dew point stability



Sample gas outlet dew point stability at gas inlet dew point of 60 $^\circ\!\mathrm{C}.$ Characteristics of heat exchanger out of PVDF or stainless steel on request.

Functioning diagram of M&C Jet-Stream heat exchanger

N&



Condensate - OUT

Technical Data

Gas cooler series EC°	version ECM-1	version ECM-2	version ECM-EX2-1	version ECM-EX2-2				
Part No. for basis cooler without heat exchanger	02K7500X* (a)**	02K7510X* (a)**	02K7600X* (a)**	02K7610X* (a)**				
Number of heat exchanger possibility-	1	2	1	2				
Ambient temperature	+10 up to +50 °C							
Storage temperature	-20 to +60°C							
Sample outlet dew point	range of adjustment: +2 ℃ +7 ℃, factory setting: +5 ℃							
Dew point stability	at constant conditions < \pm 0,1 °C							
Sample inlet temperature***	max. 180 °C							
Sample inlet dew point***	max. 80 °C							
Total cooling capacity	144 KJ/h at +10 up +50 °C ambient							
Ready for working	<15 min.							
Main power connection / power consumption	230V AC* or 115V AC**(a) -15%/+10%, 50/60 Hz, max. 200VA start up current: 230V 50Hz = 2,5A / 115V 60Hz = 4,5A							
Electrical connection	terminals 2,5mm ² , 2x PG11 cable gland (with FM-approval conduit-hub 1/2" NPT)							
Status alarm-2 contacts, potential free	contact rating 250VAC, 2A, 500VA, 50W, alarm point <+2 ℃ and >+8 ℃*							
Case protection / Electrical standard	IP20 EN60529 / EN 610	10	II 3 G EEx nAC [L] IIG	Group A, B, C, D, T4 (FM				
Method of mounting / Case colour	wall mounting / RAL 9003							
Dimension / Weight	270x270x316 mm (w x h x d) / 12/13,5 kg Version 230V / 115V							

Options

Options for basis cooler	ECM-1 and ECM-EX2-1			ECM-2 and ECM-EX2-2				
Heat exchanger type	ECM-1G	ECM-1PV	ECM-1SS	ECM-2G	ECM-2PV	ECM-2SS		
Part No.	93K0140	93K0170	93K0160	97K0100	97K0110	97K0115		
Material of heat exchanger	Duran glass	PVDF	st. steel 316Ti	Duran glass	PVDF	st. steel 316Ti		
Max. gas flow rate per h.e.	250 Nl/hr***	250 Nl/hr***	250 Nl/hr***	150 Nl/hr***	150 Nl/hr***	150 Nl/hr***		
Gas press. max. bar abs. ³⁾	2/3 2)	3	10*	2/3 2)	3	10*		
Sample gas connection	GL18 for ø 6 mm o.d. tube*	G1/4"i	G1/4"i* or 1/4"NPT**	GL18 for ø 6 mm o.d. tube*	Tube ø 6 mm*	Tube ø 6 mm		
Condensate connection	GL/25 for ø 12mm tube* ø 8mm or ø 10mm**	G3/8″i	G3/8″i or 3/8 NPT**	GL25 for ø 12 mm tube* ø 8 mm or ø 10 mm**	G3/8″i	G3/8"i or 3/8 NPT**		
ΔP at max. flow rate	1 mbar	1 mbar	1 mbar	1 mbar	1 mbar	1 mbar		
Stagnant space approximately	100 ml	100 ml	100 ml	40 ml	25 ml	30 ml		
Peristaltic pump SR25.2	1 pc. incorporated in the cooler, compl. installed, Part No.: 01P9125 cooler weight plus 0,6 kg per pump							

* Standard, other version on request.

** Option

*** Maximum values in technical data's must be rated in consideration of total cooling capacity at 25 °C ambient temperature and 5 °C outlet dew point. With GL-Connecting adapter. With SR25.2 max. 2 bar abs.

Order example:

1 cooler ECM-2 with 2 heat exchangers out of glass ECM-2G and 2 peristaltic pumps SR25.2, power 115V 60Hz: Part. No. 1x 02K7510Xa; 2x 97K0100; 2x 01P9125

GL-adapter and tube fittings for the connection of different tube diameters at the heat exchanger see chapter 11, data sheet 11.5 and 11.6.