





SLK-94T

- fast quadrature counter, f_{inp.}=250 kHz
- 1 pulse quadrature counting input
- 2 programmable function inputs
- 4 REL / OC outputs
- prescaler and digital filter
- RS-485 / Modbus RTU
- ACCESS option easy threshold modification

The counter type SLK-94T is equipped in 2 programmable inputs which allows external reset of selected counter (or group of counters) or change of counting direction (regardless of quadrature signal phase). Is designed to cooperation with quadrature incremental encoders. The unit can control up to 4 external devices (motors, signalising devices) via build in relay outputs, every in one of two modes (NO and NC). Activation of particular output can be done after achieving of preset value (threshold) by the counter. All inputs of the counter are separated.

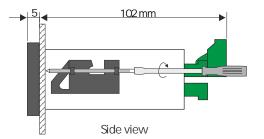
TECHNICAL DATA

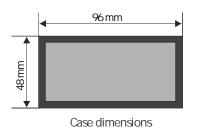
Power supply Power consumption	19V ÷ 50V DC; 16V ÷ 35V AC or 85 ÷ 260V AC/DC, all separated for 85 ÷ 260V AC/DC and 16V ÷ 35V AC power supply: max. 4,5 VA; for 19V ÷ 50V DC power supply: max. 4,5 W
Display	LED, 6 x 13 mm high, red, brightness adjustable in 8 steps
Displayed values range	<u>current values counter</u> : -99999 ÷ 999999 + decimal point <u>cycles counter ("normal" mode)</u> : 0 ÷ 999999 <u>cycles counter ("marker" mode)</u> : -99999 ÷ 999999 + decimal point <u>totalizer counter</u> : -99999999999 ÷ 99999999999
Inputs	pulse, galvanically isolated: - counting, quadrature - 2x programmable - common
Input levels	low level: 0V ÷ 1 V; high level: 10V ÷ 30V (12 mA @ 24V)
Input frequency	250 kHz max.
Binary outputs	4 x REL I _{max} =1A, U _{max} =30VDC/250VAC (cosØ=1) or OC I _{max} =30MA, U _{max} =30VDC, P _{max} =100mW
Power supply output	24V DC +5%, -10% / max. 100 mA, stabilized
Communication interface	RS-485, 8N1 and 8N2, 1200 bit/s ÷ 115200 bit/s, Modbus RTU (not galvanically isolated)
Data memory	non-volatile memory, EEPROM type
Operating temperature	O°C ÷ +50°C (standard), -20°C ÷ +50°C (option)
Storage temperature	-10°C ÷ +70°C (standard), -20°C ÷ +70°C (depending on option)
Protection dass	IP 65 (front), available additional frame IP 65 for panel cut-out sealing; IP 20 (case and connection dips)
Case	panel mounting: material: NORYL - GFN2SE1
Dimensions	<u>case (WxHxD)</u> : 96 x 48 x 100 mm <u>panel out-out dimensions</u> : 90,5 x 43 mm <u>installation depth</u> : min. 102 mm <u>board thickness</u> : standard 7 mm or other depending on used board thickness brackets (see Accessories)
Weight	220 g max.

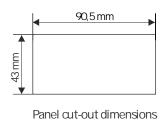




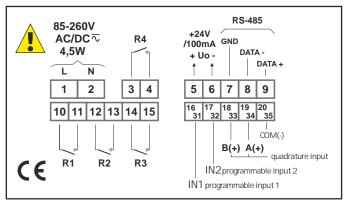
DIMENSIONS

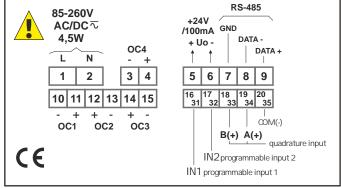






EXAMPLARY PIN ASSIGNMENT






version with 4 x REL

version with 4 x OC

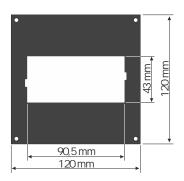
ORDERING



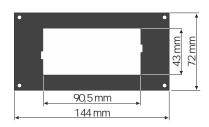


Simex

MOUNTING PLATES



SMP-99/94 to mount 96 x 48 mm size unit in place of 96 x 96 mm cut-out



SMP-147/94 to mount 96 x 48 mm size unit in place of 144 x 72 mm cut-out

BOARD THICKNESS BRACKETS / ADAPTORS



SPH-07 1 ÷ 7 mm board thickness brackets (2 pcs) standard included with device



SPH-45 1 ÷ 45 mm board thickness brackets (2 pcs)



SPH-05 1 ÷ 5 mm board thickness brackets (2 pcs)



SRH-94 brackets for mounting devices on DIN 35/7.5 or 15 rail (2 pcs)

SOFTWARE



SimCorder Soft is a visualisation application created to facilitate work with advanced networks of the SIMEX devices, for acquisition, visualisation, reporting, archiving, exporting and printing of measurement data from all network devices. You can download measurements from the devices automatically or on demand. There is a possibility of immediate notification about emergency states via SMS or e-mail, which will often allow to quickly resolve an arising problem while avoiding long and expensive stoppages. You can view the measurement data, emergency states and configuration via the internet at every time.

CONVERTERS



The SRS-U4 converter is designed to connect a USB host to slave devices equipped with RS-485 interface. The PC with special software can be used as a host. The SRS-U4 unit guarantees full galvanic isolation between USB and RS-485 circuits. The converter can work with any devices equipped with RS-485 interface and contains integrated circuit which supports USB 1.1 and USB 2.0 standards. The main purpose is connection of PC host computer with industrial data acquisition and visualisation systems based on RS-485 interface.

The SRS-U4can be also manufactured with DIN mounting adaptor.