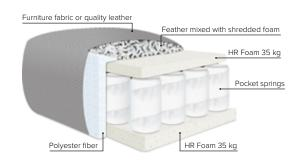
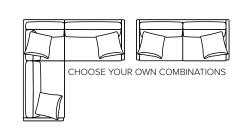
DISCOVERY To complement the rest of your space by keeping it simple and timeless









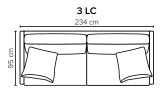


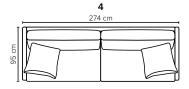


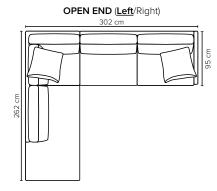
Choose from available sofa models



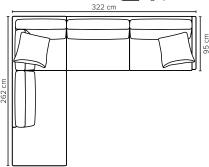
2,5 LC 214 cm

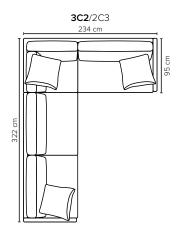


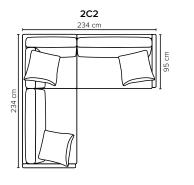




OPEN END MAXI (Left/Right)









95 cm

SEAT: Cloud^{Plus} System: Pocket springs + HR Foam 35 kg

+ on top feather mixed with shredded foam

BACK: Feather mixed with shredded foam

Loose seat cushions and loose back cushions

ARMREST: Foam 25-30 kg

DECO PILLOWS: Filling: feather mixed with shredded foam

1 deco pillow per armrest size 60×60 cm 1 deco pillow per corner size 60×60 cm

FRAME: Plywood + wood + foam 25 kg

LEG OPTIONS: No leg choices available for this sofa