# Almando SoundCenterSurround

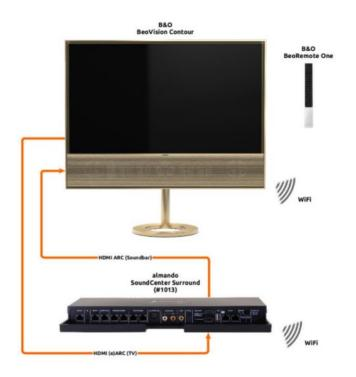
### **Example of Use 1**

Combine LGTVs (G / Geries) with speakersand a BeoSound Stage as centspeaker to create a surround setup



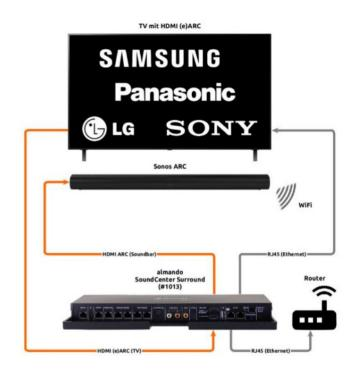
### **Example of Use 2**

Expand BeoVision Contour with additional speakers to create a surround setup



## **Example of Use 3**

Combine any TV with speakersand a SonosARC as centrespeaker tocreate a surroundsetup

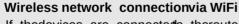


#### Network connection viacable

If another device is connected the SoundCenter with a network cableit must also be connected to the routevia cable

# Connection to B&Onultiroom systems

For this, aBeoSound Core must also loennected to the SoundCenterThe BeoSound Stage cannot used as a source for thecomplete surround setup



If thedevices are connected therouter wirelessly via WiFi, as shown here,NO device maybe connected to thenetwork sockets on theoundCenter





#### Network connection via cable and WiFi

In this example, the devicesare connected to the router indifferent ways (networkcable and WiFi). Connect the SoundCenter the router via cable!

Connection toSONOS Multiroom systems A SonosPORT must also be connected the SoundCenter for thispurpose. The SonosARC cannot be used as a source for the complete surround setup

## Note on the TV remoteontrol

Control with BeoRemot@ne possible