

ZXM7-UHLDD120 Series

16BB HALF-CELL N-Type TOPCon Bifacial Double Glass Monocrystalline PU Composite Frame PV Module

460-485W

22.47%

0.40%

POWER RANGE

MAXIMUM EFFICIENCY

YEARLY DEGRADATION



12 YEARS PRODUCT WARRANTY



30 YEARS OUTPUT GUARANTEE



*Please check the valid version of Limited Product Warranty which is officially released by ZNSHINE PV-TECH Co.,Ltd.







IEC 61215/IEC 61730/IEC 61701/IEC 62716

ISO 14001: Environmental Management System

ISO 9001: Quality Management System

ISO45001: Occupational Health and Safety Management System

*As there are different certification requirements in different markets. please contact your local znshine sales representative for the specific certificates applicable to the products in the region in which the products are to be used.

Key Features



Ultra Low Carbon

CO₂ emissions only 10% of the AL frame.



High Insulation

PU composite frame: no grounding, reduce PID risk, improve safety, maintenance free.



High Anti PID

PU composite frame, Super Anti-PID performance.



High Anti-Glare

PU composite frame, Super Anti-Glare performance



Better Weak Illumination Response

More power output in weak light condition, such as haze, cloudy, and early morning.



Corrosion Resistant

Excellent humidity and heat resistance, anti-salt spray corrosion, suitable for offshore PV stations and other highly corrosive fields.



TIER 1

Global, Tier 1 bankable brand, with independently certified advanced automated manufacturing.

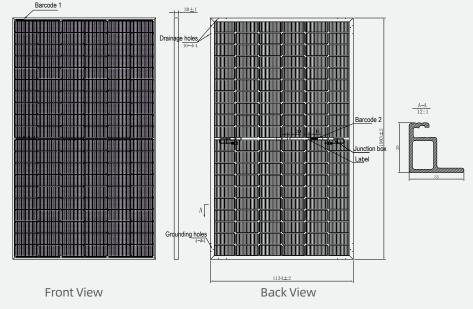



Natural Black Vision

Solar modules with a PU composite frame have a more uniform appearance and superior aesthetics.

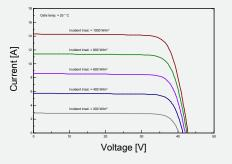


DIMENSIONS OF PV MODULE(mm)

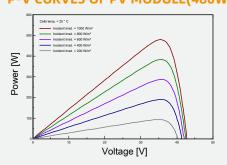




I-V CURVES OF PV MODULE(480W)



P-V CURVES OF PV MODULE(480W)



WORKING CONDITIONS

ELECTRICAL CHARACTERISTICS | STC*

| Nominal Power Watt Pmax(W)* | 460 | 465 | 470 | 475 | 480 | 485 |
|------------------------------|-------|-------|-------|-------|-------|-------|
| Maximum Power Voltage Vmp(V) | 34.70 | 34.90 | 35.10 | 35.30 | 35.50 | 35.70 |
| Maximum Power Current Imp(A) | 13.26 | 13.33 | 13.40 | 13.46 | 13.53 | 13.59 |
| Open Circuit Voltage Voc(V) | 42.00 | 42.20 | 42.40 | 42.60 | 42.80 | 43.00 |
| Short Circuit Current Isc(A) | 14.03 | 14.10 | 14.17 | 14.24 | 14.31 | 14.38 |
| Module Efficiency (%) | 21.32 | 21.55 | 21.78 | 22.01 | 22.24 | 22.47 |

^{*}The data above is for reference only and the actual data is in accordance with the pratical testing

MECHANICAL DATA

| Solar cells | N-type Monocrystalline |
|-------------------|--|
| Cells orientation | 120 (6×20) |
| Module dimension | 1903×1134×30 mm(With PU composite Frame) |
| Weight | 27.0±1.0 kg |
| Glass | 2.0 mm+2.0mm, High Transmission, AR Coated Heat Strengthened Glass |
| Junction box | IP 68, 3 diodes |
| Cables | 4 mm² ,1200 mm |
| Connectors* | MC4-compatible |

^{*}Please refer to regional datasheet for specified connector

ELECTRICAL CHARACTERISTICS | NMOT*

| Maximum Power Pmax(Wp) | 347.90 | 351.70 | 355.50 | 359.00 | 362.90 | 366.30 |
|------------------------------|--------|--------|--------|--------|--------|--------|
| Maximum Power Voltage Vmp(V) | 32.70 | 32.80 | 33.00 | 33.20 | 33.40 | 33.60 |
| Maximum Power Current Imp(A) | 10.65 | 10.71 | 10.76 | 10.82 | 10.87 | 10.92 |
| Open Circuit Voltage Voc(V) | 39.60 | 39.80 | 40.00 | 40.20 | 40.40 | 40.60 |
| Short Circuit Current Isc(A) | 11.32 | 11.38 | 11.44 | 11.49 | 11.55 | 11.60 |

MOT:Irradiance 800W/m²,Ambient Temperature 20°C,AM 1.5,Wind Speed 1m/s

ELECTRICAL CHARACTERISTICS WITH 25% REAR SIDE POWER GAIN*

| Front power Pmax/W | 460 | 465 | 470 | 475 | 480 | 485 |
|--------------------|-------|-------|-------|-------|-------|-------|
| Total power Pmax/W | 575 | 581 | 588 | 594 | 600 | 606 |
| Vmp/V(Total) | 34.80 | 35.00 | 35.20 | 35.40 | 35.60 | 35.80 |
| Imp/A(Total) | 16.52 | 16.61 | 16.69 | 16.77 | 16.85 | 16.93 |
| Voc/V(Total) | 42.10 | 41.30 | 41.50 | 41.70 | 42.90 | 43.10 |
| Isc/A(Total) | 17.48 | 17.57 | 17.65 | 17.74 | 17.83 | 17.92 |

^{*}Bifacial Gain: The additional gain from the back side compared to the power of the front side at the standard test condition. It depends on mounting (structure, height, tilt angle etc.) and albedo of the ground.

TEMPERATURE RATINGS

| NMOT | 44°C ±2°C | Maximum system voltage | 1500 V DC | | |
|---|-----------------|-----------------------------------|--------------|--|--|
| Temperature coefficient of Pmax | (-0.30±0.03)%/℃ | Operating temperature | -40°C~+85°C | | |
| Temperature coefficient of Voc | -0.25%/℃ | Maximum series fuse | 30 A | | |
| Temperature coefficient of Isc | 0.046%/℃ | Front Side Maximum Static Loading | Up to 5400Pa | | |
| Refer.Bifacial Factor | (80±10)% | Rear Side Maximum Static Loading | Up to 2400Pa | | |
| *Remark:Do not connect Fuse in Combiner Box with two or more strings in parallel connection | | | | | |

PACKAGING CONFIGURATION*

| Piece/Box | 36 |
|------------------------|-----|
| Piece/Container(40'HQ) | 864 |

^{*}Customized packaging is available upon request

^{*}STC (Standard Test Condition): Irradiance 1000W/m², Module Temperature 25±2°C, AM 1.5

^{*}Measuring uncertainity: ±3%, all the electrical characteristics such as Power, Im, Vm and FF are within ±3% tolerance,

Remark:Electrical data in this catalog do not refer to a single module and they are not part of the offer.

They only serve for comparison among different module types

^{*}Caution:Please be kindly advised that PV modules should be handled and installed by qualified people who have professional skills

and please carefully read the safety and installation instructions before using our PV modules

[🖗] Add : 1#, Zhixi Industrial Zone , JintanJiangsu 213251 , P.R. China 🛮 📞 Tel: +86 519 6822 0233 🛮 🖂 E-mail: info@znshinesolar.com